



The ideal microscope for Life and Biomedical Sciences

The microscope designers of Euromex have combined their 50 years of experience with todays modern techniques in order to manufacture this stunning masterpiece in microscopy



FEATURES

- 1 | Binocular and trinocular models
- 2 | EWF 10x/22 mm and EWF 10x/20 mm eyepieces
- **3** | Quintuple reversed nosepiece
- 4 | Plan infinity corrected IOS objectives
- 5 | 216 mm x 150 mm rackless stage
- **6** | Height adjustable Abbe condenser N.A. 1.25
- **7** | CSS Cable Storage System
- **8** | 3 W NeoLED™ Köhler illumination
- 9 | iCare senso
- **10** | Precise coarse and fine control

OPTIONAL

- Multihead system
- Face-to-face dual head system
- Ergonomical tilting head
- Ceramic coated stage
- Cardioid mirror dark field condenser with 5 W NeoLED™ illumination

High performance optical system

Designed to be superior in accuracy and color reproduction, the highest possible resolution is reached with virtual no aberrations. The specially designed multilayer optical coatings ensure minimal light absorption and produce crisp clear images in every contrast method



EYEPIECES

- Extended Wide Field EWF plan 10x eyepieces with 20 mm field of view and adjustable diopter on the left eyepiece for finity corrected systems (Ø 23.2 mm tube)
- Extended Wide Field HWF plan 10x eyepieces with 22 mm field of view and adjustable diopter on both eyepieces for infinity corrected IOS plan and plan phase systems and adjustable diopter on the left tube for EPLi systems (Ø 30 mm tube)

OBJECTIVES

Using advanced production techniques and multi layer coatings the objectives of iScope® are to be valued amongst the best in their class.

Experience based optical design offer world class spherical aberration correction and push resolution to the next level while keeping crisp color true images.

Combining the latest CNC and assembly techniques enable perfect centration of the objectives

NOSEPIECE

Revolving quintuple reversed nosepiece for maximum 5 objectives

OBJECTIVES

All optics are anti-fungus treated and anti-reflection coated for max. light throughput

E-Plan EPL	4x/0.10	10x/0.25	20x/0.40 ⁽¹⁾	S40x/0.65		S100x/1.25 oil
E-Plan EPLi IOS	4x/0.10	10x/0.25	20x/0.40 ⁽¹⁾	S40x/0.65		S100x/1.25 oil
Plan PLi IOS	4x/0.10	10x/0.25	20x/0.40 ⁽¹⁾	S40x/0.65	S60x/0.85 ⁽¹⁾	S100x/1.25 oil
Plan phase PLPH		10x/0.25	20x/0.40	S40x/0.65		S100x/1.25 oil
Plan phase PLPHi IOS		10x/0.25	20x/0.40	S40x/0.65		S100x/1.25 oil

(1) Optional

Advanced design, high quality glass and multilayer coatings of the iScope® ensure crisp clear images





Modern and ergonomic design

A design that exceeds today's standard providing more comfort and convenience for microscopists, with ergonomic features like height adjustable eyepieces and minimize fatigue during long working sessions. The modern, compact size of the iScope® and the Cable Storage System allows more working space, safer operation and enables easy storage



HEADS

The iScope® is standard equipped with binocular and trinocular Siedentopf type heads with an ergonomical 30° inclination for the most comfortable viewing position. A unique swiveling rotating system allows the ergonomic positioning of both tubes in a high (431 mm) and in a low position (397 mm). The interpupillary distance is adjustable between 48 to 76 mm. This makes sure that every user can find the optimal eye position. The large $\pm\,5$ diopter adjustment(s) ensure that differences between the operators eyes can always be corrected

The trinocular head comes with a Ø 23.2 mm photo port, ensuring maximum flexibility and acceptance of all major camera brands. The prisms inside the heads are designed to minimize the light absorption for perfect digital imaging

The iScope® comes with double fine and coarse focus control. Anti-slip coated, and low-positioned adjustment knobs provide maximum user comfort during long microscopy sessions. The friction of the focus controls can be adjusted to the user preference. An adjustable rack stop prevents damage to sample and objectives

ERGONOMICAL TILTING HEAD

(only available for infinity corrected models)

The viewing angle of the iScope® optional ergonomic tilting head can be adjusted between 5 and 35°. This head is ideal for working environments where many operators share their microscope for long working sessions. Interpupillary distance 48-75 mm, optional photo attachment with standard Ø 23.2 mm tube (only infinity corrected models)

(To order an iScope with tilting head use reference IS.1158-xxx. For example to order an IS.1152-PLi model with ergonomical tilting head order IS.115**8**=PLi)

iScope® versatile in education

The iScope® can be equipped with a unique multi-head system.

Teach about or discuss while viewing the same specimen with 2, 3 or 5 users at the simultaneously. A laser pointer with two selectable colors allows indicating the area of interest to all viewers



MULTIHEAD SYSTEM

(Ideal for education)



The iScope® can be extended with a unique multihead system for in total 2, 3 or 5 heads allowing simultaneous observation of specimens.

The central attachment is equipped with a joystick to move a green and red laser pointer across the entire field of views of all heads. Configurations with one, two or four additional viewing binocular heads, 30° inclined tubes and plan 4x, 10x, S40, S100x oil immersion infinity corrected IOS objectives. The trinocular head is supplied with extended wide field EWF 10x/22 mm eyepieces. Each extra binocular head is supplied with extended wide field plan EWF 10x/22 mm eyepieces

Order references: IS.115**6**-PLi-n, n = total number of heads

FACE-TO-FACE DUAL HEAD SYSTEM

(Ideal for education)

The iScope models can now also be equipped with a face-to-face trinocular head for 2 users allowing simultaneous observation.

Supplied with 30° inclined tubes and Plan or E-plan 4x, 10x, S40, S100x oil immersion infinity corrected IOS objectives. The central attachment is equipped with a joystick to move a green and red laser pointer across the entire field of views of the 2 heads.

The trinocular head is supplied with extended wide field EWF 10x/22 mm eyepieces. The second binocular head is supplied with extended wide field EWF 10x/22 mm eyepieces

Order reference: IS.115**4**-PLi



iScope® face-to face dual head sytem





Mechanical stages for all applications

Beside a standard mechanical stage, the iScope® offers also a rackless mechanical stage without sharp edges protruding from the sides of the microscope for improved safety or even a ceramic coated stage for harsh environments and scratch resistant



STAGES

The iScope® can be equipped a standard mechanical stage, an optional ceramic coated stage for harsh environments or even a rackless stage for fast positioning of sample

- \cdot 140 x 160 mm stage equipped with integrated 79 x 52 mm X-Y mechanical stage
- 216 x 150 mm rackless stage equipped with double slide holder and integrated 79 x 52 mm X-Y mechanical stage. The iScope® rackless stage has no protruding parts, enables more smooth movements and is safer
- \cdot 220 x 157 mm ceramic stage with integrated 75 x 50 mm X-Y mechanical stage protects with a very tough ceramic surface against marks and scratches. The surface also ensures stray light not to be reflected from the stage into the objective

The iScope® can be supplied with a heating stage which can be set up to 50° Celsius by a PID temperature controller. Only available with new purchased microscopes





Normal stage

Rackless stage



The unique iCare sensor automatically switches off the illumination of the microscope shortly after microscopists step away from their position to avoid unnecessary loss of energy

Contrast methods for a large range of applications

Besides the brightfield contrast method, configurations for phase contrast, cardioid mirror dark field, basic polarization and several epi-illumination sources for fluorescence applications can be used



FOCUSING

Coaxial coarse and fine adjustments, 200 graduations, 1 μ m per graduation, 200 μ m per rotation, total travel approximately 24 mm. Supplied with an adjustable rack stop to prevent damage to sample and objectives. The coarse adjustments are equipped with friction control

CONDENSER FOR BRIGHTFIELD

The standard height adjustable Abbe N.A. 1.25 condenser for brightfield comes with magnification indications and even accepts sliders with phase annuli.

This makes is versatile and suitable for plan phase 10x/20x or S40x/S100x oil immersion IOS objectives for economical phase contrast. A slider with a simple dark stop for dark field up to 400x magnification is also available

ZERNIKE PHASE CONTRAST

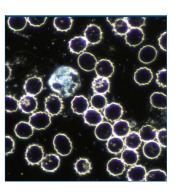
An optional height adjustable Zernike NA. 1.25 phase contrast disc condenser with plan phase 10/20/S40x and S100x oil immersion objectives and dark field stop position for dark field contrast up to 400x magnification. Centering telescope is included

Dark field image of live blood cells

CONDENSER FOR DARK FIELD

A state-of-the-art condenser equipped with reflective cardioid mirrors, a high powered 5 W LED and a S100x objective with built-in iris diaphragm enable a real 1000x magnification dark field solution. A cardioid dark field condenser with integrated power supply is only available on certain models

By adding the IS.9150 (darkfield cardioid mirror condenser with external 100-240 V power supply) and the 86.521 (S100x objective with built-in iris diaphragm) or the IS.7200-I (super contrast S100x infinity corrected IOS objective), an existing iScope brightfield microscope can be upgraded to dark field as well

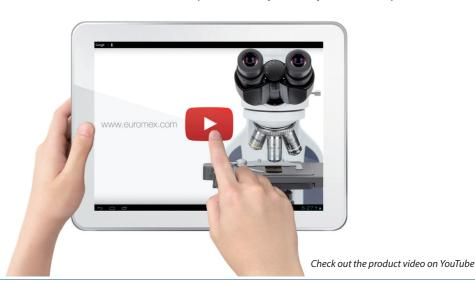




Intelligent features for enhanced performance

The iScope® is equipped with numerous intelligent functions and designed for improved performance.

New features that ensure that the ensure iScope® is ready for any future requirements



CARRYING GRIP

The integrated carrying grip at the back of the microscope ensures safe transportation of the microscope

PACKAGING

Smart Styrofoam packaging ensures a low environmental footprint while maintaining maximum safety during transport. Supplied with power cord, dust cover, tools, a spare fuse, white and green filter (depending on model), user manual and 5 ml immersion oil

YOUTUBE

Check out the product video on YouTube and learn more about this microscope YouTube channel: Euromex Optics Group B.V.

ICARE SENSOR

KÖHLER ILLUMINATION

from dust on lenses and side glare of the light source.

Available for other models as option

NEOLED

The Köhler illumination on models with IOS plan and plan phase infinity corrected

system provides high contrast and a maximum achievable resolving power of the

optics. Generating even illumination of the sample and eliminates all interference

3 W adjustable Köhler NeoLED™ diascopic illumination is powered by an internal

microscope to produce images at higher resolutions, very close to the theoretical

diffraction limit of the optics. Other benefits of the NeoLED $^{\mathtt{m}}$ is the low energy

100-240 V power supply making it suitable for world wide use. The innovative

NeoLED™ design offer larger apertures, allowing the optical system of the iScope

All infinity models of iScope are standard equipped with a Köhler illumination.

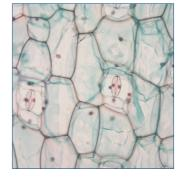
The unique iCare Sensor is developed to avoid unnecessary loss of energy. The illumination of the microscope automatically switches off shortly after microscopists step away from their position

CSS - CABLE STORAGE SYSTEM


consumption, no heating and a long operating lifetime

iScope® allows users to easily insert the power cable into the backside of the instrument, prevents excess cable length for a safer working environment.

Roll up the cable completely for easy storage



Normal LED



NeoLED™

Technical specifications

FINITY MODELS

	Binocular	Trinocular	Phase contrast	EWF 10x/20 mm eyepieces	E-plan EPL 4/10/S40/S100x oil objectives	Plan phase PLPH 10x/20x/ S40x/ S100x objectives	Diopter adjustable (on left side)	Mechanical stage	i-Care Sensor
IS.1152-EPL	•			•	•		•	•	
IS.1153-EPL		•		•	•		•	•	
IS.1152-PLPH	•		•	•		•	•	•	
IS.1153-PI PH									

INFINITY MODELS

• With ergonomic tilting head

	Binocular	Photo attachement	Phase contrast	EWF 10x/20 mm eyepieces	EWF 10x/22 mm eyepieces	Diopter adjustable (on left side)	E-plan IOS objective	Plan IOS objectives	Plan phase IOS objectives	Mechanical rackless stage	i-Care Sensor	Köhler LED
IS.1158-EPLi	•			•		•	•			•	•	
IS.1159-EPLi	•	•		•		•	•			•	•	
IS.1158-PLi	•				•	•		•		•	•	
IS.1159-PLi	•	•			•	•		•		•	•	
IS.1158-PLPHi	•		•		•	•			•	•	•	
IS.1159-PLPHi		•			•	•			•	•		

INFINITY MODELS

	Binocular	Trinocular	Phase contrast	EWF 10x/22 mm eyepieces	E-plan IOS objective	Plan IOS objectives	Plan phase IOS objectives	Diopter adjustable (both sides)	Mechanical rackless stage	iCare Sensor	Köhler LED
IS.1152-EPLi	•			•	•				•	•	
IS.1153-EPLi		•		•	•				•	•	
IS.1152-PLi	•			•		•			•	•	•
IS.1153-PLi		•		•		•		•	•	•	•
IS.1152-PLPHi	•		•	•			•	•	•	•	•
IS.1153-PLPHi				•							

MULTIHEAD SYSTEMS

	D 3.3.L								
	Total users	Binocular	Trinocular	EWF 10x22 mm eyepieces	Plan IOS objectives	Mechanical rackless stage	Diopter adjustable (on left side)	iCare sensor	Köhler LED
IS.1156-PLi2	2	1x	•	•	•	•	•	•	•
IS.1156-PLi3	3	2x	•	•	•	•	•		•
IS.1156-PLi5	5	4x	•					•	
IS.1156-PLi9	9	8x							

FACE-TO-FACE DUAL HEAD SYSTEMS

	Total users	Binocular EWF 10x20 mm	Trinocular EWF 10x22 mm	Plan IOS objectives	E-plan IOS objectives	Mechanical rackless stage	Diopter adjustable (on left side)	iCare sensor	Köhler LED
IS.1154-PLi	2	1x	•	•		•	•	•	
IS.1154-EPLi	2	1x			•	•			

DARKFIELD CONTRAST APPLICATIONS*

	Trinocular	Darkfield	EWF 10x20 mm eyepieces	EWF 10x22 mm eyepieces	E-plan objective	Plan IOS objectives	Diopter adjustable (on left side)	Diopter adjustable (on both sides)	Mechanical rackless stage	iCare sensor	Köhler LED
IS.1153-PLi-DF	•	•				•		•	•	•	•
IS.1153-PLi-DFi	•	•		•		•		•	•	•	•
IS.1153-EPL-DF	•	•	•		•		•				•

^{*} With cardioid oil-immersion condenser with 5 W LED. The 100x objective with built-in iris diaphragm replaces the standard 100x objective

Accessories and spare parts

ACCESS	ORIES AND SPARE PARTS	IS.7404	Plan Fluarex PLFi 4x/0.13 IOS infinity corrected achromatic
FINITY	MODELS		objective. Working distance 16.3 mm
IS.6010	EWF 10x/20 mm eyepiece, Ø 23.2 mm tube	IS.7410	Plan Fluarex PLFi 10x/0.30 IOS infinity corrected achromatic
IS.6010-C	EWF10x/20 mm eyepiece, Ø 23.2 mm tube, with crosshair		objective. Working distance 12.4 mm
IS.6010-P	EWF 10x/20 mm eyepiece, , Ø 23.2 mm tube, with pointer	IS.7420	Plan Fluarex PLFi 20x/0.50 IOS infinity corrected achromatic
IS.6010-CN	# EWF 10x/20 mm eyepiece, Ø 23.2 mm tube		objective. Working distance 1.5 mm
	with 10/100 micrometer and cross hair	IS.7440	Plan Fluarex PLFi S40x/0.75 IOS infinity corrected achromatic
IS.6015	EWF 15x/16 mm, Ø 23.2 mm tube		objective. Working distance 0.35 mm
IS.6020	EWF 20x/12 mm, Ø 23.2 mm tube	IS.7400	Plan Fluarex PLFi S100x/1.30 IOS infinity corrected achromatic
IS.6099	Pair of eyecups for eyepieces of finity models		objective. Working distance 0.13 mm
IS.7104	E-plan EPL 4x/0.10 achromatic objective. Working distance 15.2 mm	IS.8804	E-plan EPLi 4x/0.10 IOS infinity corrected achromatic objective.
IS.7110	E-plan EPL 10x/0.25 achromatic objective. Working distance 5.5 mm		Working distance 15.4 mm
IS.7120	E-plan EPL 20x/0.40 achromatic objective. Working distance 3.5 mm	IS.8810	E-plan EPLi 10x/0.25 IOS infinity corrected achromatic objective.
IS.7140	E-plan EPL S40x/0.65 achromatic objective. Working distance 0.45 mm		Working distance 5.8 mm
IS.7160	E-plan EPL S60x/0.85 achromatic objective. Working distance 0.19 mm	IS.8820	E-plan EPLi 20x/0.,40 IOS infinity corrected achromatic objective.
IS.7100	E-plan EPL S100x /1.25 oil immersion achromatic objective.		Working distance 15.4 mm
	Working distance 0.13 mm	IS.8840	E-plan EPLi S40x/0.65 IOS infinity corrected achromatic objective.
IS.7710	Plan PLPH 10x/0.25 achromatic phase contrast objective.		Working distance 0.43 mm
	Working distance 12.2 mm	IS.8800	E-plan EPLi S100x/1.25 IOS infinity corrected achromatic objective
IS.7720	Plan PLPH 20x/0.40 achromatic phase contrast objective.		Working distance 0.13 mm
	Working distance 5.0 mm	IS.8910	Plan PLPHi 10x/0.25 achromatic phase contrast IOS
IS.7740	Plan PLPH S40x/0.65 achromatic phase contrast objective.		infinity corrected objective. Working distance 10.2 mm
	Working distance 0.37 mm	IS.8920	Plan PLPHi 20x/0.40 pachromatic phase contrast IOS
IS.7700	Plan PLPH S100x /1.25 oil immersion achromatic		infinity corrected objective. Working distance 5.1 mm
	phase contrast objective. Working distance 0.13 mm	IS.8940	Plan PLPHi S40x/0.65 achromatic phase contrast IOS
86.521	Plan PL S100x/1.25 oil immersion objective with iris diaphragm.		infinity corrected objective. Working distance 0.5 mm
	Working distance 0.33 mm	IS.8900	Plan PLPHi S100x/1.25 achromatic phase contrast IOS
			infinity corrected objective. Working distance 0.13 mm
INFINIT	Y MODELS		

INFINIT	Y MODELS		
IS.5700	Ergonomic tilting head IOS series	FINITY	AND INFINITY I
IS.9800	Photo tube for IS.5700 (Ø 23.2 mm tube)	IS.9102	Standard Abbe conde
IS.6011	EWF 10x/22 mm eyepiece		for darkfield and phas
IS.6210	EWF 10x/22 mm eyepiece (Ø 30 mm tube)	IS.9105	Swing-out 0.9/1.25 N/
IS.6210-P	EWF 10x/22 mm eyepiece with pointer	IS.9124	Zernike phase contras
IS.6210-CN	# EWF 10x/22 mm eyepiece		and rotating phase co
	with 10/100 micrometer and cross hair (Ø 30 mm tube)		dark field position. Wi
IS.6215	EWF 15x/16 mm (Ø 30 mm tube)	IS.9149	Telescope for alignme
IS.6220	EWF 20x/12 mm (Ø 30 mm tube)		(Ø 23.2 mm tube)
IS.6299	Pair of eyecups (Ø 30 mm tube) for infinity models	IS.9150	Cardioid dark field cor
IS.7202	Plan PLi 2x/0.06 IOS infinity corrected achromatic objective.		LED light source and ex
	Working distance 20.2 mm	IS.9160	Phase contrast slider s
IS.7204	Plan PLi 4x/0.10 IOS infinity corrected achromatic objective.		(with green opaque fi
	Working distance 15.4 mm	IS.9161	Phase contrast slider s
IS.7210	Plan PLi 10x/0.25 IOS infinity corrected achromatic objective.		(with green opaque fil
	Working distance 10 mm	IS.9162	Phase contrast slider s
IS.7220	Plan PLi 20x/0.40 IOS infinity corrected achromatic objective.		corrected objectives a
	Working distance 5.1 mm	IS.9170	Slider with darkfiled s
IS.7240	Plan PLi S40x/0.65 IOS infinity corrected achromatic objective.	AE.5168-I	Heating stage for iSco
	Working distance 10.54 mm		Only with new purcha
IS.7260	Plan PLi S60x/0.85 IOS infinity corrected achromatic objective.	IS.9503	Large ceramic stage 2
	Working distance 0.14 mm		Only with new purcha
IS.7200	Plan PLi S100x/1.25 IOS infinity corrected achromatic objective.		(add /C suffix after iSco
	Working distance 0.13 mm	IS.9600	Polarization filter for la
IS.7200-I	Plan PLi S100x/1.25 IOS infinity corrected achromatic objective.	IS.9601	Simple polarization se
	with iris diaphragm. Working distance mm		Hand rotating polariz
			and the second s

	i lair i zi i i o i o o i i i zo a ci ii o i i a ti e pi i a se co i i i a se i o o
	infinity corrected objective. Working distance 0.13 mm
FINITY	AND INFINITY MODELS
IS.9102	Standard Abbe condenser 1.25 NA with slot
13.5102	for darkfield and phase contrast sliders
IS.9105	Swing-out 0.9/1.25 NA condenser
IS.9103	Zernike phase contrast set with PLPH 10/20/40/100x objectives
13.7124	
	and rotating phase contrast condenser with bright and
15 04 40	dark field position. With green opaque filter
IS.9149	Telescope for alignment of for phase contrast annuli
15.04.00	(Ø 23.2 mm tube)
IS.9150	Cardioid dark field condenser with integrated 5 W
	LED light source and external 100-240 V mains adapter
IS.9160	Phase contrast slider set with PLPH 10/40x objectives and slider
	(with green opaque filter)
IS.9161	Phase contrast slider set with PLPH 20/100x objectives and slider
	(with green opaque filter)
IS.9162	Phase contrast slider set with 10x and S40x PLPHi IOS infinity
	corrected objectives and annuli for 10x/S40x
IS.9170	Slider with darkfiled stop
AE.5168-I	Heating stage for iScope series with controller,
	Only with new purchased microscopes
IS.9503	Large ceramic stage 220 x 157 mm.
	Only with new purchased microscopes
	(add /C suffix after iScope® model part number)
IS.9600	Polarization filter for lamp house (45 mm)
IS.9601	Simple polarization set.
	Hand rotating polarizer for lamp house and fix polarizer
	mounted under head, see picture of analyzer

IS.9700 Blue opaque filter for lamp house (45 mm)
IS.9702 Green opaque filter for lamp house (45 mm)

IS.9880 Köhler LED attachment

Yellow opaque filter for lamp house (45 mm)
White opaque filter for lamp house (45 mm)

16 | @ euromex° | 17

iScope® versatile in fluorescence

For biological and medical applications fluorescence microscopes are used to observe certain parts of living cells and tissues with help of fluorophores. One or more fluophores are added to the parts of the specimen to be observed. When the fluorophores are exposed to so-called exicitation light, the excitation energy is absorbed by the fluorophore that start emitting so-called emission light that can be observed by the microscope. One can distinguish tumor cells from other cells, follow biological processes or prove the presence or absence of antibodies, etc



The excellent optics and mechanical components make the iScope a state-of-the art microscope that is suitable for fluorescence applications in Life Science and Biotechnical fields. The iScope fluorescence microscope can be supplied with:

- 6-position rotating attachment with 100 W mercury vapor light source
- 3-position slider attachment with 100 W mercury vapor light source
- 1-position slider attachment with a 3 W NeoLED 465-475 nm blue light source
- 1-position slider attachment with a 3 W NeoLED 520-530 nm green light source

ILLUMINATION FOR FLUORESCENCE

The 6-positions rotating or 3-positions slider fluorescence attachments are supplied with standard 100 W HBO mercury vapor light source for broad powerful light spectrum and 100-240 V external power supply with indication of the life time of 100 W HBO lamp. Supplied with standard fluorescence filters sets for blue and green excitation and a UV protection shield

The iScope® fluorescence microscopes equipped with a 100 W mercury vapor light source can be supplied with more specific, optimized and application related fluorescence filters sets. Two single position fluorescence attachments are supplied with 460-495 nm 3 W LED for blue excitation or 510-550 nm 3 W LED light source for green excitation and 100-240 Vac/7.5 Vdc external power supply. Supplied with standard fluorescence filters sets for blue and green excitation



slider attachment



rotating attachment



Technical specifications

6-POSITIONS FLUORESCENCE ROTATING ATTACHMENT

• With 100 W mercury vapor light source

The 6-positions rotating fluorescence attachments are supplied with a standard 100 W HBO mercury vapor light source for broad powerful light spectrum. Supplied with standard fluorescence filters sets for excitation in the blue and green light spectrum and a UV protection shield

	Binocular	Trinocular	WF 10x/22 mm eyepieces	Diopter adjustable (on left side)	Diopter adjustable (both sides)	E-plan IOS objectives	Plan IOS objectives	Plan PLF objectives	100 W HBO light source	Filter sets (blue&green)	NeoLED
IS.3152-EPLi/6	•		•			•			•		•
IS.3153-EPLi/6		•	•	•		•			•	•	•
IS.3152-PLi/6	•		•		•		•		•	•	•
IS.3153-PLi/6		•	•		•		•		•	•	•
IS.3152-PLFi/6	•		•		•			•	•	•	•
IS.3153-PLFi/6			•		•			•	•	•	•

3-POSITIONS FLUORESCENCE SLIDER ATTACHMENT

• With 100 W mercury vapor light source

The 3-positions slider fluorescence attachments are supplied with standard 100 W HBO mercury vapor light source for broad powerful light spectrum. Supplied with standard fluorescence filters sets for blue and green excitation and a UV protection shield

	Binocular	Trinocular	WF 10x/22 mm eyepieces	Diopter adjustable (on left side)	Diopter adjustable (both sides)	E-plan IOS objectives	Plan IOS objectives	Plan PLF objectives	100 W HBO light source	Filter sets (blue&green)	NeoLED
IS.3152-EPLi/3	•			•		•			•	•	
IS.3153-EPLi/3		•	•	•		•			•	•	
IS.3152-PLi/3	•		•		•		•		•	•	
IS.3153-PLi/3		•	•		•				•	•	
IS.3152-PLFi/3	•		•		•			•	•	•	•
IS.3153-PLFi/3											

1-POSITION SLIDER ATTACHMENT

- With a 3 W NeoLED 465-475 nm blue light source (/LB)
- With a 3 W NeoLED 520-530 nm green light source (/LG)

Single position slider fluorescence attachments are supplied with either with a 460-495 nm 3 W LED for blue excitation or a 510-550 nm 3 W LED light source for green excitation. Supplied with standard fluorescence filters sets for blue (/LB) or green excitation (/LG)

	Binocular	Trinocular	WF 10x/22 mm eyepieces	Diopter adjustable (on left side)	Diopter adjustable (both sides)	E-plan IOS objectives	Plan IOS objectives	Plan PLF objectives	100 W HBO light source	Blue excitation 460-495nm	Green excitation 520-530nm	NeoLED
IS.3152-EPLi/LB	•		•	•		•			•	•	•	
IS.3153-EPLi/LB		•	•	•		•			•	•	•	
IS.3152-PLi/LB	•		•	•	•		•		•	•	•	•
IS.3153-PLi/LB		•	•		•		•		•	•	•	•
IS.3152-PLFi/LB	•		•		•			•	•	•	•	•
IS.3153-PLFi/LB		•	•		•			•	•	•	•	•
IS.3152-EPLi/LG	•		•	•		•			•	•	•	•
IS.3153-EPLi/LG		•	•	•		•			•	•	•	•
IS.3152-PLi/LG	•		•		•		•		•	•	•	•
IS.3153-PLi/LG		•	•		•		•		•	•	•	•
IS.3152-PLFi/LG	•				•			•	•	•	•	•
IS.3153-PLFi/LG		•	•		•							

Accessories and spare parts

OPTIMIZED FLUORESCENCE FILTERS SETS

(Only for models with 100 W mercury vapor illuminations)

- For fluorescence filter sets for the 6-positions attachment, add /6 to the reference below
- For fluorescence filter sets for the 3-positions attachment, add /3 to the reference below

IS.9750.39001

Filter set EX435 (BP20) DM455 (LP) EM480 (BP30) AmCyan, Atto 425, Cerulean, CFP, ECFP fluorophore. Needs empty filter block

IS.9750.39002

Filter set EX480 (BP30) DM505(LP) EM535 (BP40) Acridine Orange + DNA,
Alexa Fluor 488™, Atto 488, Azami Green, BODIPY FL/pH7.2, Calcein, Calcium
Green™-1, Cy2™, DiO, DyLight 488, EGFP, Emerald GFP, FAM, FITC, Fluo-4, GFP,
LysoTracker Green/pH 5.2, MitoTracker Green, FM/MeOH, mWasabi, Oregon
Green™ 488, SYBR® Green I, SYTO 9/DNA, ZsGreen fluorophore.
Needs empty filter block

IS.9750.39003

Filter set EX495 (BP20) DM515 (LP) EM540 (BP30) Alexa Fluor 514™, Citrine, EYFP/pH 7, F/IAsH-CCPFCC, mCitrine, Oregon Green™ 514, Rhodamine 123, Topaz. Needs empty filter block

IS.9750.39004

Filter set EX540 (BP25) DM565 (LP) EM605 (BP55) Alexa Fluor 546[™], Alexa Fluor 555[™], Atto 550, CAL Fluor® Red 590, Cy3[™], Dil, DsRed, DyLight 549, MitoTracker Orange/MeOH, Resorufin, Rhod-2, TagRFP, TAMRA, tdTomato, Tetramethylrhodamine isothiocyanate, TRITC. Needs empty filter block

IS.9750.39005

Filter set EX540 (BP25) DM565 (LP) EM 620 (BP60) TRITC-red-shifted, Ethidium homidimer-1/DNA, Propidium Iodide. Needs empty filter block

IS.9750.39007

Filter set EX620 (BP50) DM655 (LP) EM 690 (BP50) Alexa Fluor 647[™],
Allophycocyanin (APC), Atto 647N, Cy5[™], DiD, Draq5, DayLight 649,
MitoTracker Deep Red 633/MeOH, Nile Blue, Quasar® 670, SYTO® 60, TO-PRO™-3.
Needs empty filter block

IS.9750.39008

Filter set EX420 (BP40) DM455 (LP) EM 535 (BP40) Lucifer Yellow/Tetracycline/ AlexaFluor 430. Needs empty filter block

IS.9750.39009

Filter set EX480 (BP30) DM505 (LP) EM 620 (BP60) for Acridine Orange + RNA, Di-8-ANEPPS non-ratiometric, DiA, Ethidium , Bromide, FM™ 1-43, LysoTracker Yellow HCK-123, Pulsar™ 650. Needs empty filter block

OPTIMIZED PREMIUM FLUORESCENCE FILTERS SETS

(Only for models with 100 W mercury vapor illuminations)

IS.9750.0401

Premium filter set EX440 (BP21), DM455 (LP), EM480 (BP30) CFP, Cerulean, CyPet, SpectrumAqua. Needs empty filter block

IS.9750.0403

Premium filter set EX380 (BP50), DM410 (LP), EM450 (BP60) BFP, BFP2, DAPI, Alexa Fluor 350, Hoechst 33342 & 33258, BFP. Needs empty filter block

IS.9750.0404

Premium filter set EX470 (BP40), DM500 (LP), EM535 (BP50) Alexa Fluor 488, CoralHue Azami Green, Cy2, eGFP, FITC, GFP (sapphire), Emerald.

Needs empty filter block

IS.9750.0407

Premium filter set EX635 (BP30), DM660 (LP), EM710 (BP80) Cy5, Alexa Fluor 647. Also compatible with TO-PRO-3, TOTO-3, Kodak, X-Sight 650.

Needs empty filter block

IS.9750.0412

Premium filter set EX500 (BP25), DM252 (LP), EM545 (BP35) Acridine Orange (+DNA), Rhodamine Green, CL NERF, (hi pH), YFP. Also compatible with Alexa Fluor 532. Needs empty filter block

IS.9750.0414

Premium filter set EX560 (BP55), DM505 (LP), EM645 (BP75) Texas Red, Texas Red-X, CryptoLight CF-6. Also compatible with Cy3.5, HcRed, mRaspberry, MitoTracker Red. Needs empty filter block

IS.9749-3 Empty filter cube for 3-positions fluorescence attachment
 IS.9749-1 Empty filter cube for1-position fluorescence attachment
 IS.9753 Filter rail, 3-positions
 IS.9102 Standard Abbe condenser 1.25 NA condenser with slot for dark field and phase contrast sliders
 IS.9105 Swing-out 0.9/1.25 NA condenser

IS.9749-6 Empty filter cube for 6-positions fluorescence attachment

ALL MODELS

SL.5500	NeoLED™ replacement unit for iScope					
AF 5430	The second of th					
AE.5130	Universal Ø 23.2 mm tube adapter with built-in 2x lens					
	for SLR photo camera with APS-C sensor. Needs T2 adapter					
AE.5025	T2 ring for Nikon D SLR digital camera					
AE.5040	T2 ring for Canon EOS SLR digital camera					
PB.5155	Microscope slides 76 x 26 mm, ground edges, 50 pieces					
PB.5165	Cover glasses 18 x 18 mm, thickness 0.13-0.17 mm, 100 pieces					
PB.5168	Cover glasses 22 x 22 mm, thickness 0.13-0.17 mm, 100 pieces					
PB.5245	Lens cleaning paper, 100 sheets per pack					
PB.5255	Immersion oil, n = 1.482 (25 ml)					
PB.5274	Isopropyl alcohol 99% (200 ml)					
PB.5275	Cleaning kit: lens cleaning fluid, lint free lens tissue,					

brush, air blower, cotton swabs

Management System ISO 9001:2008 TÜVRheinland CERTIFIED www.tav.com ID 0000037140 The Euromex Quality system is certified according to ISO 9001:2008 and supports our pursuit of continuous improvement and our on-goning commitment to provide our world-wide customers

v. 723371

HEADQUARTERS

Euromex Microscopen bv Papenkamp 20 6836 BD Arnhem Edificio Technomar
The Netherlands 08302 Mataró, Spain
Tel: +31 (0) 26 323 22 11 Tel: +34 (0) 937 415 (info@euromex.com info@euromex.com info@euromex.com

SALES EXPORT OFFICE

Euromex Microscopen Spain sl Carretera de Barcelona 88, Entresuelo 08302 Mataró, Spain Tel: +34 (0) 937 415 609 info@euromex.com